4/8/2019 9:29:37 AM

Pay Dates: 03/01/2019 - 03/31/2019

A-G Administrators , Inc. Claims History Report

Report Criteria: Cisco College, Policy End Year: 2018

Service	Payee Name	Coverage	Amount Claimed	Reduction	Reduction Reason	Amount Paid	Date	Check Date	Check
Date				Amount			Received		Number

Client: Cisco College

Underwriting Year : 2018

Policy: COL L006000011804 Coverage: Intercollegiate Sports

Checking Account : CISCO

Leola, Samuelu	Leola, Samuelu; Claim: AGA-0185170; Activity: Mens Football; Diagnosis: Pain; Anatomy: L-shoulder; Date Incurred: 10/27/2018								
10/30/2018	Abilene Bone & Joint Clinic	Medical Treatment	\$213.00	\$71.35	Other Ins Paid		02/26/2019	03/01/2019	12200759
				\$116.65	Primary Adjustm	\$25.00	02/26/2019	03/01/2019	12200759
Claim # AGA-0185170 Totals :			\$213.00	\$188.00		\$25.00			

McGovern, Mad	cGovern, Maddie; Claim: AGA-0170499; Activity: Womens Softball; Diagnosis: Pain; Anatomy: R-shoulder; Date Incurred: 09/22/2018								
11/16/2018	Abilene Bone & Joint Clinic	Medical Treatment	\$126.00	\$36.03	Other Ins Paid		02/26/2019	03/01/2019	12200757
				\$80.97	Primary Adjustm	\$9.00	02/26/2019	03/01/2019	12200757
11/07/2018	Eastland Mem Hosp	Phys.therapy	\$1,495.38	\$659.80	Primary Adjustm		02/26/2019	03/01/2019	12200760
				\$701.56	Other Ins Paid	\$134.02	02/26/2019	03/01/2019	12200760
Claim # AGA-0170499 Totals :		\$1,621.38	\$1,478.36		\$143.02				

Obi, Desmond;	Obi, Desmond; Claim: AGA-0176531; Activity: Mens Football; Diagnosis: Dislocation; Anatomy: L-shoulder; Date Incurred: 10/23/2018								
11/26/2018	Radiology Asso Of Abilene	Surgery	\$174.00	\$66.78	Other Ins Paid		02/26/2019	03/01/2019	12200758
				\$92.22	Primary Adjustm	\$15.00	02/26/2019	03/01/2019	12200758
12/06/2018	Abilene Bone & Joint Clinic	Surgery	\$3,135.00	\$1,201.17	Other Ins Paid		02/26/2019	03/01/2019	12200761
				\$1,433.83	Primary Adjustm	\$500.00	02/26/2019	03/01/2019	12200761
Claim # AGA-0	Claim # AGA-0176531 Totals :			\$2,794.00	_	\$515.00			

2018 Sub Total : Checking Account CISCO Totals :	\$5,143.38	\$4,460.36	\$683.02
2018 Sub Total : Coverage Intercollegiate Sports Totals :	\$5,143.38	\$4,460.36	\$683.02
2018 Sub Total : Policy COL L006000011804 Totals :	\$5,143.38	\$4,460.36	\$683.02
2018 Sub Totals :	\$5,143.38	\$4,460.36	\$683.02
Cisco College Sub Totals :	\$5,143.38	\$4,460.36	\$683.02

4/8/2019 9:29:37 AM

Pay Dates: 03/01/2019 - 03/31/2019

A-G Administrators , Inc. Claims History Report

Report Criteria:

Cisco College, Policy End Year: 2018

Service	Payee Name	Coverage	Amount Claimed	Reduction	Reduction Reason	Amount Paid	Date	Check Date	Check
Date				Amount			Received		Number
2018 Underwriting	g Year								
Policy:	COL L006000011804								
Coverage:	Intercollegiate Sports								
	Checking Account CISCO		\$5,143.38	\$4,460.36		\$683.02			
	2018 Grand Total		\$5,143.38	\$4,460.36		\$683.02			
Grand Total									
	Checking Account CISCO		\$5,143.38	\$4,460.36		\$683.02			
	Grand Totals		\$5,143.38	\$4,460.36		\$683.02			

Page 2 of 2

, **b**

Report Criteria: Cisco College, Policy Begin Year: 2016, Policy End Year: 2016

	8	<u> </u>	9	6	æ	•	a	Ð	8	8
	Ð				C An			2		len .

: 2016

₿0600118 002

: **K**

#689 096597;	8629 096597; 沙場別時間 03/25/2017									
03/31/2017	Abilene Bone & Joint Clinic	X-ray,Radiology	\$424.00	\$96.63	Other Ins Paid		03/01/2018	03/02/2018	70052153	
				\$228.80	Primary Adjustm	\$98.57	03/01/2018	03/02/2018	70052153	
11/15/2017	Abilene Bone & Joint Clinic	Medical Treatment	\$422.00	\$75.04	Other Ins Paid		10/22/2018	10/23/2018	70056727	
				\$203.20	Primary Adjustm	\$143.76	10/22/2018	10/23/2018	70056727	
B 49096597 5	™ № 096597 ७		\$846.00	\$603.67		\$242.33				

PHOO 094157; j	財政 094157; 多斯曼内拉斯 02/16/2017								
07/25/2017	Abilene Bone & Joint Clinic	Orthopedic Appliance	\$125.00	\$0.00		\$125.00	02/27/2018	03/02/2018	70052171
03/01/2017	Abilene Bone & Joint Clinic	Orthopedic Appliance	\$125.00	\$0.00		\$125.00	02/27/2018	03/02/2018	70052171
11/06/2017	Abilene Bone & Joint Clinic	Outpatient	\$436.00	\$211.35	Primary Adjustm	\$224.65	03/08/2018	03/09/2018	70052306
6 6 9 0 9 4 1 5 7 6 7			\$686.00	\$211.35		\$474.65			

6580 097306; 5	第20 097306; 與即 970年								
01/02/2018	UT Physicians	Medical Treatment	\$146.00	\$16.67	Other Ins Paid		02/27/2018	02/27/2018	70052114
				\$54.33	Primary Adjustm	\$75.00	02/27/2018	02/27/2018	70052114
01/05/2018	MHHS Sugar Land Hospital	Phys.therapy	\$2,653.75	\$1,484.56	Primary Adjustm	\$1,169.19	04/18/2018	04/20/2018	70053071
03/13/2018	UT Physicians	Medical Treatment	\$146.00	\$16.67	Other Ins Paid		05/29/2018	05/30/2018	70053804
				\$54.33	Primary Adjustm	\$75.00	05/29/2018	05/30/2018	70053804
B 49097306 5			\$2,945.75	\$1,626.56		\$1,319.19			

段股級 097207; 多時時時 此 0 04/07/2017									
04/17/2017	Abilene Bone & Joint Clinic	Medical Treatment	\$126.00	\$65.01	Primary Adjustm	\$60.99	09/05/2018	09/07/2018	70055915
5 6 9 9 7 9 7 9 9			\$126.00	\$65.01		\$60.99			

, **b**

Report Criteria:	Cisco College, Policy Begin Year: 2016, Policy End Year: 2016	

3/7/2019 11:54:10 AM Page 3 of 30

Pay Dates: 08/01/2016 - 02/28/2019

Report Criteria:

6	ijihi .	6	6	Et Eta	6	G	Ð &	•	6

B

B	ji h	6	18 0	et An	62	ti r	Ð 81	5	66 Eth
#### 095270; j	AIDSPALLAB IO3/11/2017								
06/12/2017	Provider Alliance Network	Repricing	\$2,302.40	\$0.00		\$2,302.40	10/04/2017	10/06/2017	12200502
06/12/2017	Tx Health Fort Worth	Operating Room	\$25,582.18	\$11,511.99	Disc:occunet	\$14,070.19	10/04/2017	10/06/2017	12200503
08/02/2017	Humpal Physical Therapy	Phys.therapy	\$240.00	\$125.77	First Health Disc	\$114.23	10/17/2017	10/20/2017	12200523
07/31/2017	Humpal Physical Therapy	Phys.therapy	\$110.00	\$50.47	First Health Disc	\$59.53	10/19/2017	10/20/2017	12200524
07/31/2017	Humpal Physical Therapy	Phys.therapy	\$100.00	\$47.10	First Health Disc	\$52.90	10/19/2017	10/20/2017	12200524
07/28/2017	First Health	First Health Repricing	\$40.28	\$0.00		\$40.28	10/19/2017	10/20/2017	12200520
07/31/2017	First Health	First Health Repricing	\$33.50	\$0.00		\$33.50	10/19/2017	10/20/2017	12200520
07/26/2017	Humpal Physical Therapy	Phys.therapy	\$100.00	\$47.10	First Health Disc	\$52.90	10/19/2017	10/20/2017	12200524
07/28/2017	Humpal Physical Therapy	Phys.therapy	\$240.00	\$125.77	First Health Disc	\$114.23	10/19/2017	10/20/2017	12200524
07/28/2017	Humpal Physical Therapy	Phys.therapy	\$220.00	\$100.95	First Health Disc	\$119.05	10/19/2017	10/20/2017	12200524
07/28/2017	Humpal Physical Therapy	Phys.therapy	\$50.00	\$23.55	First Health Disc	\$26.45	10/19/2017	10/20/2017	12200524
07/28/2017	Humpal Physical Therapy	Phys.therapy	\$35.00	\$18.26	First Health Disc	\$16.74	10/19/2017	10/20/2017	12200524
07/31/2017	Humpal Physical Therapy	Phys.therapy	\$240.00	\$125.77	First Health Disc	\$114.23	10/19/2017	10/20/2017	12200524
07/19/2017	Humpal Physical Therapy	Phys.therapy	\$100.00	\$47.10	First Health Disc	\$52.90	10/19/2017	10/20/2017	12200524
07/24/2017	Humpal Physical Therapy	Phys.therapy	\$240.00	\$125.77	First Health Disc	\$114.23	10/19/2017	10/20/2017	12200524
07/24/2017	Humpal Physical Therapy	Phys.therapy	\$110.00	\$50.47	First Health Disc	\$59.53	10/19/2017	10/20/2017	12200524
07/24/2017	Humpal Physical Therapy	Phys.therapy	\$100.00	\$47.10	First Health Disc	\$52.90	10/19/2017	10/20/2017	12200524
07/26/2017	Humpal Physical Therapy	Phys.therapy	\$240.00	\$125.77	First Health Disc	\$114.23	10/19/2017	10/20/2017	12200524
07/26/2017	Humpal Physical Therapy	Phys.therapy	\$110.00	\$50.47	First Health Disc	\$59.53	10/19/2017	10/20/2017	12200524
07/14/2017	Humpal Physical Therapy	Phys.therapy	\$100.00	\$47.10	First Health Disc	\$52.90	10/19/2017	10/20/2017	12200524
07/17/2017	Humpal Physical Therapy	Phys.therapy	\$240.00	\$125.77	First Health Disc	\$114.23	10/19/2017	10/20/2017	12200524
07/17/2017	Humpal Physical Therapy	Phys.therapy	\$110.00	\$50.47	First Health Disc	\$59.53	10/19/2017	10/20/2017	12200524
07/1Disc	\$59.53	10/20/2017 12200	524						


Report Criteria:

B	j i bh	6	18 0	et An	GR	G R	Ð 81.	5	66 Bin
#### 095270; j	APPRINTED 1 03/11/2017								
07/07/2017	Humpal Physical Therapy	Phys.therapy	\$100.00	\$47.10	First Health Disc	\$52.90	10/19/2017	10/20/2017	12200524
07/10/2017	Humpal Physical Therapy	Phys.therapy	\$240.00	\$125.77	First Health Disc	\$114.23	10/19/2017	10/20/2017	12200524
07/10/2017	Humpal Physical Therapy	Phys.therapy	\$165.00	\$75.71	First Health Disc	\$89.29	10/19/2017	10/20/2017	12200524
07/10/2017	Humpal Physical Therapy	Phys.therapy	\$50.00	\$23.55	First Health Disc	\$26.45	10/19/2017	10/20/2017	12200524
07/05/2017	Humpal Physical Therapy	Phys.therapy	\$240.00	\$125.77	First Health Disc	\$114.23	10/19/2017	10/20/2017	12200524
07/05/2017	Humpal Physical Therapy	Phys.therapy	\$110.00	\$50.47	First Health Disc	\$59.53	10/19/2017	10/20/2017	12200524
07/05/2017	Humpal Physical Therapy	Phys.therapy	\$50.00	\$23.55	First Health Disc	\$26.45	10/19/2017	10/20/2017	12200524
07/06/2017	Humpal Physical Therapy	Phys.therapy	\$240.00	\$125.77	First Health Disc	\$114.23	10/19/2017	10/20/2017	12200524
07/06/2017	Humpal Physical Therapy	Phys.therapy	\$110.00	\$50.47	First Health Disc	\$59.53	10/19/2017	10/20/2017	12200524
07/06/2017	Humpal Physical Therapy	Phys.therapy	\$100.00	\$47.10	First Health Disc	\$52.90	10/19/2017	10/20/2017	12200524
06/28/2017	Humpal Physical Therapy	Phys.therapy	\$240.00	\$125.77	First Health Disc	\$114.23	10/17/2017	10/20/2017	12200521
06/28/2017	Humpal Physical Therapy	Phys.therapy	\$110.00	\$50.47	First Health Disc	\$59.53	10/17/2017	10/20/2017	12200521
06/28/2017	Humpal Physical Therapy	Phys.therapy	\$50.00	\$23.55	First Health Disc	\$26.45	10/17/2017	10/20/2017	12200521
06/30/2017	Humpal Physical Therapy	Phys.therapy	\$240.00	\$125.77	First Health Disc	\$114.23	10/17/2017	10/20/2017	12200521
06/30/2017	Humpal Physical Therapy	Phys.therapy	\$110.00	\$50.47	First Health Disc	\$59.53	10/17/2017	10/20/2017	12200521
06/30/2017	Humpal Physical Therapy	Phys.therapy	\$100.00	\$47.10	First Health Disc	\$52.90	10/17/2017	10/20/2017	12200521
06/23/2017	Humpal Physical Therapy	Phys.therapy	\$110.00	\$50.47	First Health Disc	\$59.53	10/17/2017	10/20/2017	12200521
06/23/2017	Humpal Physical Therapy	Phys.therapy	\$100.00	\$47.10	First Health Disc	\$52.90	10/17/2017	10/20/2017	12200521
06/23/2017	Humpal Physical Therapy	Phys.therapy	\$20.00	\$6.48	First Health Disc	\$13.52	10/17/2017	10/20/2017	12200521
06/26/2017	Humpal Physical Therapy	Phys.therapy	\$240.00	\$125.77	First Health Disc	\$114.23	10/17/2017	10/20/2017	12200521
06/26/2017	Humpal Physical Therapy	Phys.therapy	\$110.00	\$50.47	First Health Disc	\$59.53	10/17/2017	10/20/2017	12200521
06/26/2017	Humpal Physical Therapy	Phys.therapy	\$50.00	\$23.55	First Health Disc	\$26.45	10/17/2017	10/20/2017	12200521
08/22/2017	Humpal Physical Therapy	Phys.therapy	\$110.00	\$50.47	First Health Disc	\$59.53	10/17/2017	10/20/2017	12200523
08/22/2017	Humpal Physical Therapy	Phys.therapy	\$50.00	\$23.55	First Health Disc	\$26.45	10/17/2017	10/20/2017	12200523
08/22/2017	Humpal Physical Therapy	Phys.therapy	\$25.00	\$11.12	First Health Disc	\$13.88	10/17/2017	10/20/2017	12200523
03/21/2017	Abilene Bone & Joint Clinic	Medical Treatment	\$217.00	\$130.07	First Health Disc	\$86.93	10/17/2017	10/20/2017	12200516
06/23/2017	Humpal Physical Therapy	Phys.therapy	\$140.00	\$68.62	First Health Disc	\$71.38	10/17/2017	10/20/2017	12200521
06/23/2017	Humpal Physical Therapy	Phys.therapy	\$120.00	\$62.89	First Health Disc	\$57.11	10/17/2017	10/20/2017	12200521
08/17/2017	Humpal Physical Therapy	Phys.therapy	\$110.00	\$50.47	First Health Disc	\$59.53	10/17/2017	10/20/2017	12200523
08/17/2017	Humpal Physical Therapy	Phys.therapy	\$50.00	\$23.55	First Health Disc	\$26.45	10/17/2017	10/20/2017	12200523
08/17/2017	Humpal Physical Therapy	Phys.therapy	\$25.00	\$11.12	First Health Disc	\$13.88	10/17/2017	10/20/2017	12200523
08/18/2017	Humpal Physical Therapy	Phys.therapy	\$240.00	\$125.77	First Health Disc	\$114.23	10/17/2017	10/20/2017	12200523
08/18/2017	Humpal Physical Therapy	Phys.therapy	\$110.00	\$50.47	First Health Disc	\$59.53	10/17/2017	10/20/2017	12200523

Report Criteria:

8 B	ijihh	6	6			

6 Đ	ji h	6	#	et En	æ	G	Ð	•	66 Bin
# ### ################################	\$4999456 03/11/2017								
09/07/2017	Humpal Physical Therapy	Phys.therapy	\$240.00	\$125.77	First Health Disc	\$114.23	11/15/2017	11/28/2017	12200549
09/07/2017	Humpal Physical Therapy	Phys.therapy	\$220.00	\$100.95	First Health Disc	\$119.05	11/15/2017	11/28/2017	12200549
09/08/2017	Humpal Physical Therapy	Phys.therapy	\$240.00	\$125.77	First Health Disc	\$114.23	11/15/2017	11/28/2017	12200549
09/08/2017	Humpal Physical Therapy	Phys.therapy	\$110.00	\$50.47	First Health Disc	\$59.53	11/15/2017	11/28/2017	12200549
09/08/2017	Humpal Physical Therapy	Phys.therapy	\$50.00	\$23.55	First Health Disc	\$26.45	11/15/2017	11/28/2017	12200549
09/11/2017	Humpal Physical Therapy	Phys.therapy	\$240.00	\$125.77	First Health Disc	\$114.23	11/15/2017	11/28/2017	12200549
09/27/2017	Humpal Physical Therapy	Phys.therapy	\$220.00	\$100.95	First Health Disc		11/15/2017	11/28/2017	12200549
				\$119.05	Max This Claim	\$0.00	11/15/2017	11/28/2017	12200549
09/27/2017	Humpal Physical Therapy	Phys.therapy	\$50.00	\$23.55	First Health Disc		11/15/2017	11/28/2017	12200549
				\$26.45	Max This Claim	\$0.00	11/15/2017	11/28/2017	12200549
09/22/2017	Humpal Physical Therapy	Phys.therapy	\$165.00	\$75.71	First Health Disc		11/15/2017	11/28/2017	12200549
				\$89.29	Max This Claim	\$0.00	11/15/2017	11/28/2017	12200549
09/22/2017	Humpal Physical Therapy	Phys.therapy	\$50.00	\$23.55	First Health Disc		11/15/2017	11/28/2017	12200549
				\$26.45	Max This Claim	\$0.00	11/15/2017	11/28/2017	12200549
09/22/2017	Humpal Physical Therapy	Phys.therapy	\$25.00	\$11.12	First Health Disc		11/15/2017	11/28/2017	12200549
				\$13.88	Max This Claim	\$0.00	11/15/2017	11/28/2017	12200549
09/22/2017	Humpal Physical Therapy	Phys.therapy	\$25.00	\$19.80	First Health Disc		11/15/2017	11/28/2017	12200549
				\$5.20	Max This Claim	\$0.00	11/15/2017	11/28/2017	12200549
09/25/2017	Humpal Physical Therapy	Phys.therapy	\$240.00	\$125.77	First Health Disc		11/15/2017	11/28/2017	12200549
				\$114.23	Max This Claim	\$0.00	11/15/2017	11/28/2017	12200549
09/25/2017	Humpal Physical Therapy	Phys.therapy	\$220.00	\$100.95	First Health Disc		11/15/2017	11/28/2017	12200549
				\$119.05	Max This Claim	\$0.00	11/15/2017	11/28/2017	12200549
09/22/2017	Humpal Physical Therapy	Phys.therapy	\$240.00	\$125.77	First Health Disc		11/15/2017	11/28/2017	12200549
				\$99.38	Max This Claim	\$14.85	11/15/2017	11/28/2017	12200549
09/25/2017	Humpal Physical Therapy	Phys.therapy	\$50.00	\$23.55	First Health Disc		11/15/2017	11/28/2017	12200549
				\$26.45	Max This Claim	\$0.00	11/15/2017	11/28/2017	12200549
09/27/2017	Humpal Physical Therapy	Phys.therapy	\$125.00	\$77.04	First Health Disc		11/15/2017	11/28/2017	12200549
				\$47.96	Max This Claim	\$0.00	11/15/2017	11/28/2017	12200549
09/27/2017	Humpal Physical Therapy	Phys.therapy	\$240.00	\$125.77	First Health Disc		11/15/2017	11/28/2017	12200549
				\$114.23	Max This Claim	\$0.00	11/15/2017	11/28/2017	12200549
Bi 49095270 F			\$46,900.75	\$21,243.26		\$25,657.49			



		_	 		
Ī					

98

March Space March Space March Space Spac	B	jib h	6	16 0	ēt da	8 8	til til	Ð 82	9	66 Bh
St.065.00 S616.66 S448.34 S408.547 SERING MINISTRATION S45.00 Magnetic Ministration	59849 071668;	\$4\$\$F\$\$ 109/07/2016								
Mail	10/01/2016	Imaging Associates Of Abilene	Mri	\$1,065.00	\$616.66	Write-off	\$448.34	10/24/2016	10/25/2016	12200260
10/27/2016 Abilene Bone & Joint Clinic Medical Treatment \$90.00 \$45.00 A-G Discount \$45.00 11/15/2016 11/18/2016 11	6 9071668 5	•	•	\$1,065.00	\$616.66		\$448.34			
10/27/2016 Abilene Bone & Joint Clinic Medical Treatment \$90.00 \$45.00 A-G Discount \$45.00 11/15/2016 11/18/2016 11	14840 075347:	MARRATHR 10/08/2016								
10/24/2016 Abilene Bone & Joint Clinic Mri \$1,120.00 \$560.00 A-G Discount \$560.00 11/15/2016 11/18/2016 10/20/2016 Abilene Bone & Joint Clinic Outpatient \$275.00 \$137.50 \$4.7G Discount \$137.50 11/15/2016 11/18/2016 11/24/2016 Radiclogy Asso Of Abilene Mri \$230.00 \$133.60 First Health Disc \$86.40 11/17/2016 11/18/2016 10/24/2016 First Health First Health Repricing \$20.04 \$0.00 \$20.04 11/17/2016 11/18/2016 10/24/2016 Abilene Bone & Joint Clinic Mri \$1,120.00 \$556.00 A-G Discount \$560.00 12/07/2016 12/09/2016 1		T	Medical Treatment	\$90.00	\$45.00	A-G Discount	\$45.00	11/15/2016	11/18/2016	12200286
10/20/2016 Abilene Bone & Joint Clinic Outpatient \$275.00 \$137.50 A-G Discount \$137.50 11/15/2016 11/18/2016 10/24/2016 Radiology Asso Of Abilene Mri \$230.00 \$133.60 First Health Disc \$96.40 11/17/2016 11/18/2016 10/24/2016 First Health First Health Repricing \$20.04 \$0.00 \$20.04 11/17/2016 11/18/2016 10/24/2016 Abilene Bone & Joint Clinic Mri \$1,120.00 \$560.00 A-G Discount \$60.00 12/07/2016 12/09/2016 10/30/2017 Abilene Bone & Joint Clinic Outpatient \$200.00 \$100.00 A-G Discount \$100.00 02/22/2017 02/24/2017 18/07/3017 Abilene Bone & Joint Clinic Outpatient \$427.00 \$100.70 Other Ins Paid 06/26/2017 06/27/2017 04/19/2017 Abilene Bone & Joint Clinic Outpatient \$427.00 \$100.79 Other Ins Paid 06/26/2017 06/27/2017 04/26/2017 Abilene Bone & Joint Clinic Mri \$1,120.00 \$374.69 Other Ins Paid 06/26/2017 06/27/2017 04/28/2017 Abilene Bone & Joint Clinic Mri \$1,120.00 \$374.69 Other Ins Paid 06/26/2017 06/27/2017 04/28/2017 Abilene Bone & Joint Clinic Mri \$1,120.00 \$374.69 Other Ins Paid 06/26/2017 06/27/2017 04/28/2017 Abilene Bone & Joint Clinic Mri \$1,120.00 \$374.69 Other Ins Paid 06/26/2017 06/27/2017 04/28/2017 Abilene Bone & Joint Clinic Medical Treatment \$213.00 \$50.78 Other Ins Paid 06/26/2017 06/27/2017 04/28/2017		+								12200286
10/24/2016 First Health First Health Repricing \$20.04 \$0.00 \$20.04 \$11/17/2016 \$11/18/2016 \$10/24/2016 Abilene Bone & Joint Clinic Mri \$1,120.00 \$660.00 A-G Discount \$560.00 \$1207/2016 \$12/09/2016 \$13/09/2017 Abilene Bone & Joint Clinic Outpatient \$200.00 \$100.00 A-G Discount \$100.00 02/22/2017 02/24/2017	10/20/2016	Abilene Bone & Joint Clinic	Outpatient		\$137.50		\$137.50	11/15/2016	11/18/2016	12200286
10/24/2016 Abilene Bone & Joint Clinic Mri \$1,120.00 \$560.00 A-G Discount \$560.00 12/07/2016 12/09/2016 01/30/2017 Abilene Bone & Joint Clinic Outpatient \$200.00 \$100.00 A-G Discount \$100.00 02/22/2017 02/24/2017	10/24/2016	Radiology Asso Of Abilene	Mri	\$230.00	\$133.60	First Health Disc	\$96.40	11/17/2016	11/18/2016	12200280
101/30/2017 Abilene Bone & Joint Clinic Outpatient \$200.00 \$100.00 A-G Discount \$100.00 02/22/2017 02/24/2017	10/24/2016	First Health	First Health Repricing	\$20.04	\$0.00		\$20.04	11/17/2016	11/18/2016	12200277
\$3,055.04 \$1,536.10 \$1,518.94 \$400099109; \$40009109;	10/24/2016	Abilene Bone & Joint Clinic	Mri	\$1,120.00	\$560.00	A-G Discount	\$560.00	12/07/2016	12/09/2016	12200304
Note	01/30/2017	Abilene Bone & Joint Clinic	Outpatient	\$200.00	\$100.00	A-G Discount	\$100.00	02/22/2017	02/24/2017	12200380
O4/19/2017 Abilene Bone & Joint Clinic Outpatient \$427.00 \$100.79 Other Ins Paid O6/26/2017 O6/27/2017 O6/27/2017 S219.60 Write-off \$106.61 O6/26/2017 O6/27/2017 O4/26/2017 Abilene Bone & Joint Clinic Mri \$1,120.00 \$374.69 Other Ins Paid O6/26/2017 O6/27/2017 O4/28/2017 O4/28/2017 Abilene Bone & Joint Clinic Medical Treatment \$213.00 \$50.78 Other Ins Paid O6/26/2017 O6/27/2017 O4/28/2017 O4/	6 075347 5			\$3,055.04	\$1,536.10		\$1,518.94			
04/19/2017 Abilene Bone & Joint Clinic Outpatient \$427.00 \$100.79 Other Ins Paid 06/26/2017 06/27/2017 04/26/2017 Abilene Bone & Joint Clinic Mri \$1,120.00 \$374.69 Other Ins Paid 06/26/2017 06/27/2017 04/26/2017 Abilene Bone & Joint Clinic Mrid \$1,120.00 \$374.69 Other Ins Paid 06/26/2017 06/27/2017 04/28/2017 Abilene Bone & Joint Clinic Medical Treatment \$213.00 \$50.78 Other Ins Paid 06/26/2017 06/27/2017 04/28/2017 Abilene Bone & Joint Clinic Medical Treatment \$213.00 \$50.78 Other Ins Paid 06/26/2017 06/27/2017 04/28/2017 \$1,760.00 \$1,208.39 \$551.61 \$551.61 04/08/2017 \$1,760.00 \$1,208.39 \$551.61 **The Substitution of the Ins Paid Application of the Ins Paid Applicat	51/09/0 000100+	###BBM-PM04/07/2017								
Section Sect		T	Outpotiont	¢427.00	¢4.00.70	Other Inc Daid		06/06/0047	06/07/0017	12200455
04/26/2017 Abilene Bone & Joint Clinic Mri \$1,120.00 \$374.69 Other Ins Paid 06/26/2017 06/27/2017 04/28/2017 Abilene Bone & Joint Clinic Medical Treatment \$213.00 \$50.78 Other Ins Paid 06/26/2017 06/27/2017 04/28/2017 Abilene Bone & Joint Clinic Medical Treatment \$213.00 \$50.78 Other Ins Paid 06/26/2017 06/27/2017 04/28/2017 \$117.22 Write-off \$45.00 06/26/2017 06/27/2017 04/09/2017 \$1,760.00 \$1,208.39 \$551.61	04/19/2017	Abiletie Borie & Joint Cililic	Outpatient	\$427.00			\$106.61			12200455
\$345.31 Write-off \$400.00 06/26/2017 06/27/2017 04/28/2017 Abilene Bone & Joint Clinic Medical Treatment \$213.00 \$50.78 Other Ins Paid 06/26/2017 06/27/2017 \$117.22 Write-off \$45.00 06/26/2017 06/27/2017 \$117.22 Write-off \$45.00 06/26/2017 06/27/2017 \$17.00 \$1,208.39 \$551.61 \$1,760.00 \$1,208.39 \$551.61 \$1,760.00 \$1,208.39 \$551.61	04/26/2017	Abilene Bone & Joint Clinic	Mri	\$1 120 00	·		\$100.01			12200455
04/28/2017 Abilene Bone & Joint Clinic Medical Treatment \$213.00 \$50.78 Other Ins Paid 06/26/2017 06/27/2017 \$117.22 Write-off \$45.00 06/26/2017 06/27/2017 \$45.00 \$1,760.00 \$1,208.39 \$551.61 \$17/23/2017 \$1,208.39 \$573.00 Other Ins Paid 04/06/2017 04/07/2017 \$1/23/2017 \$23/2017 \$319.57 Write-off \$50.00 04/06/2017 04/07/2017	0 1/20/2017	7 Islieno Borio a controllino		ψ1,120.00			\$400.00			12200455
\$1,760.00 \$1,208.39 \$551.61 \$45.00 06/26/2017 06/27/2017 \$45.00 06/26/2017 06/27/2017 \$45.00 06/26/2017 06/27/2017 \$45.00 06/26/2017 06/27/2017 \$45.00 06/26/2017 06/27/2017 \$45.00 06/26/2017 06/27/2017 \$45.00 06/26/2017 06/27/2017 \$45.00 06/26/2017 06/27/2017 \$45.00 06/26/2017 06/27/2017 \$45.00 06/26/2017 06/27/2017	04/28/2017	Abilene Bone & Joint Clinic	Medical Treatment	\$213.00	-		V 10000			12200455
Space Spac					\$117.22	Write-off	\$45.00	06/26/2017	06/27/2017	12200455
01/23/2017 Eastland Mem Hosp Emrg.room \$942.57 \$573.00 Other Ins Paid 04/06/2017 04/07/2017 \$100 (1) (2) (2) (2) (2) (2) (2) (2) (2) (2) (2	6 099109 5	•	-	\$1,760.00	\$1,208.39		\$551.61		•	1
01/23/2017 Eastland Mem Hosp Emrg.room \$942.57 \$573.00 Other Ins Paid 04/06/2017 04/07/2017 \$319.57 Write-off \$50.00 04/06/2017 04/07/2017										
\$319.57 Write-off \$50.00 04/06/2017 04/07/2017	5 10 10 10 10 10 10 10 10 10 10 10 10 10 10 10	\$4954450 101/23/2017								
	01/23/2017	Eastland Mem Hosp	Emrg.room	\$942.57	\$573.00	Other Ins Paid		04/06/2017	04/07/2017	12200399
01/30/2017 Eastland Mem Hosp Dr.visit-emerg Room \$260.59 \$210.59 Other Ins Paid \$50.00 04/06/2017 04/07/2017					\$319.57	Write-off	\$50.00	04/06/2017	04/07/2017	12200399
			1		0010 50	Other Inc Date	h=0.00	04/00/0047	04/07/2017	12200399

3/7/2019 11:54:10 AM Page 12 of 30

Pay Dates: 08/01/2016 - 02/28/2019

Report Criteria:

6	ji bh	6	16	et da	徽	æ	Ð &	8	15 24 54248 656
						<u> </u>			
			T		<u> </u>	T	1	1	1
						<u> </u>	I		
						ı		1	
							-		
							_		

B	ji hh	6	15	ēt An	i ii	G	Ð 81		ES Esh
ЫББФ 075942;	ульны 08/20/2016								
09/20/2016	Abilene Bone & Joint Clinic	Mri	\$1,120.00	\$793.47	Write-off	\$326.53	11/15/2016	11/18/2016	12200284
09/27/2016	Abilene Bone & Joint Clinic	Medical Treatment	\$65.00	\$11.82	Write-off	\$53.18	11/15/2016	11/18/2016	12200278
12/20/2016	Texas Midwest Surgery Center	Surgery	\$5,009.00	\$1,753.15	Disc:multiplan	\$3,255.85	03/21/2017	03/21/2017	12200389
12/20/2016	Zelis Claims Integrity	Repricing	\$306.80	\$0.00		\$306.80	03/21/2017	03/21/2017	12200387
69 075942 6			\$6,500.80	\$2,558.44		\$3,942.36			
	均學別外				Г				
09/19/2016	Abilene Bone & Joint Clinic	Outpatient	\$200.00	\$100.00		\$100.00	10/03/2016	10/14/2016	12200239
09/21/2016	Abilene Bone & Joint Clinic	Mri	\$1,120.00	\$560.00	A-G Discount	\$560.00	10/14/2016	10/18/2016	12200253
B 49068169 5			\$1,320.00	\$660.00		\$660.00			
LEGO 088556;	外部時間 48/08/2016								
08/09/2016	Abilene Bone & Joint Clinic	Mri	\$1,120.00	\$560.00	A-G Discount	\$560.00	02/21/2017	02/22/2017	12200378
08/08/2016	Abilene Bone & Joint Clinic	Medical Treatment	\$165.00	\$82.50	A-G Discount	\$82.50	02/21/2017	02/22/2017	12200378
01/18/2017	Abilene Bone & Joint Clinic	Radiology Services	\$275.00	\$137.50	A-G Discount	\$137.50	02/21/2017	02/22/2017	12200377
B 19088556 5		•	\$1,560.00	\$780.00		\$780.00			
L/D 0000054	外感發和結長間 08/23/2016								
	T	V De Peles	# 400.00	* 07.00	were an	0450.40	00/07/0047	00/00/0047	1,000,000
08/23/2016	Abilene Bone & Joint Clinic	X-ray,Radiology	\$190.00	\$37.60	Write-off	\$152.40	03/27/2017	03/28/2017	12200392
B 49 092054 5			\$190.00	\$37.60		\$152.40			
MFB49 075941;	\$455 \$\$\tag{\$450}\tag{\$100}\$10								
10/06/2016	Abilene Bone & Joint Clinic	Radiology Services	\$385.00	\$226.64	Write-off	\$158.36	11/15/2016	11/18/2016	12200283
B 9 075941 5	•	•	\$385.00	\$226.64		\$158.36		•	•

A G

		 _		

3/7/2019 11:54:10 AM Page 17 of 30

Pay Dates: 08/01/2016 - 02/28/2019

Report Criteria:

6	Şb h	6	6	et da	in the second	G	Ð	•	is. En
(35) 100 068170;	\$459791460 08/20/2016								
09/26/2016	Abilene Bone & Joint Clinic	Medical Treatment	\$165.00	\$82.50	A-G Discount	\$82.50	11/04/2016	11/08/2016	12200271
10/13/2016	Abilene Bone & Joint Clinic	Out-pat.surgery	\$4,500.00	\$2,250.00	A-G Discount	\$2,250.00	11/04/2016	11/08/2016	12200274
09/16/2016	Abilene Bone & Joint Clinic	Mri	\$1,120.00	\$560.00	A-G Discount	\$560.00	11/04/2016	11/08/2016	12200273
10/13/2016	Texas Midwest Surgery Center	Surgery	\$8,250.00	\$4,250.00	Disc:multiplan	\$4,000.00	11/11/2016	11/11/2016	12200276
10/13/2016	Texas Midwest Surgery Center	Surgery	\$5,009.00	\$3,009.00	Disc:multiplan	\$2,000.00	11/11/2016	11/11/2016	12200276
10/13/2016	Zelis Claims Integrity	Repricing	\$1,270.33	\$0.00		\$1,270.33	11/11/2016	11/11/2016	12200275
09/16/2016	First Health	First Health Repricing	\$20.04	\$0.00		\$20.04	12/01/2016	12/02/2016	12200293
10/13/2016	First Health	First Health Repricing	\$72.54	\$0.00		\$72.54	12/01/2016	12/02/2016	12200295
10/13/2016	Hendrick Anesthesia Network	Injection	\$258.00	\$99.57	First Health Disc	\$158.43	12/01/2016	12/02/2016	12200297
09/16/2016	Radiology Asso Of Abilene	Mri	\$230.00	\$133.60	First Health Disc	\$96.40	12/01/2016	12/02/2016	12200296
10/13/2016	Hendrick Anesthesia Network	Anesthesia	\$1,376.00	\$384.00	First Health Disc	\$992.00	12/01/2016	12/02/2016	12200297
12/01/2016	Eastland Mem Hosp	Phys.therapy	\$481.01	\$120.25	First Health Disc	\$360.76	01/23/2017	01/24/2017	12200337
10/01/2016	Eastland Mem Hosp	Phys.therapy	\$562.38	\$140.59	First Health Disc	\$421.79	01/23/2017	01/24/2017	12200338
11/02/2016	Eastland Mem Hosp	Phys.therapy	\$1,882.84	\$470.71	First Health Disc	\$1,412.13	01/23/2017	01/24/2017	12200339
12/01/2016	First Health	First Health Repricing	\$18.04	\$0.00		\$18.04	01/23/2017	01/24/2017	12200329
10/01/2016	First Health	First Health Repricing	\$21.09	\$0.00	_	\$21.09	01/23/2017	01/24/2017	12200330
11/02/2016	First Health	First Health Repricing	\$70.61	\$0.00		\$70.61	01/23/2017	01/24/2017	12200332
B 49068170 5			\$25,306.88	\$11,500.22		\$13,806.66			

3/7/2019 11:54:10 AM Page 18 of 30

Pay Dates: 08/01/2016 - 02/28/2019

Report Criteria:

6 69080692 **5**

Cisco College, Policy Begin Year: 2016, Policy End Year: 2016

Ð **je**h æ **随后的**080692; **外部有用纠**与**的**08/20/2016 10/10/2016 Abilene Bone & Joint Clinic Medical Treatment \$140.00 \$70.00 A-G Discount \$70.00 12/27/2016 12/28/2016 12200317 01/25/2017 Abilene Bone & Joint Clinic Medical Treatment \$65.00 \$32.50 A-G Discount \$32.50 02/16/2017 02/17/2017 12200372 02/10/2017 Abilene Bone & Joint Clinic Medical Treatment \$65.00 \$32.50 A-G Discount \$32.50 03/17/2017 03/21/2017 12200382 Orthopedic Appliance \$1,642.97 \$575.03 A-G Discount \$1,067.94 03/17/2017 03/21/2017 12200388 02/14/2017 Dj Orthopedics Llc \$1,321.49 \$330.37 First Health Disc \$991.12 04/12/2017 04/14/2017 12200403 02/07/2017 Eastland Mem Hosp Phys.therapy 02/07/2017 First Health First Health Repricing \$49.56 \$0.00 \$49.56 04/12/2017 04/14/2017 12200401 05/05/2017 12200406 03/02/2017 First Health First Health Repricing \$39.75 \$0.00 \$39.75 05/03/2017 03/02/2017 Eastland Mem Hosp Phys.therapy \$1,059.87 \$264.97 First Health Disc \$794.90 05/03/2017 05/05/2017 12200412 04/04/2017 Eastland Mem Hosp Phys.therapy \$593.28 \$148.32 First Health Disc \$444.96 06/02/2017 06/06/2017 12200425 04/04/2017 First Health First Health Repricing \$22.25 \$0.00 \$22.25 06/02/2017 06/06/2017 12200418 12200466 03/01/2017 Abilene Bone & Joint Clinic Medical Treatment \$126.00 \$63.00 A-G Discount \$63.00 07/10/2017 07/11/2017 04/24/2017 Abilene Bone & Joint Clinic Medical Treatment \$126.00 \$63.00 A-G Discount \$63.00 07/10/2017 07/11/2017 12200466

\$1,579.69

\$3,671.48

\$5,251.17

6	ji h	6	18 0	et An	ex	GR	Ð 81.	B	66 Esh
@pi649 094157; j	外期別址長間 02/16/2017								
03/21/2017	First Health	First Health Repricing	\$13.36	\$0.00		\$13.36	06/07/2017	06/09/2017	12200428
05/11/2017	First Health	First Health Repricing	\$33.45	\$0.00		\$33.45	06/07/2017	06/09/2017	12200430
05/11/2017	Hendrick Anesthesia Network	Anesthesia	\$688.00	\$223.00	First Health Disc	\$465.00	06/07/2017	06/09/2017	12200436
03/21/2017	Eastland Mem Hosp	Phys.therapy	\$356.38	\$89.10	First Health Disc	\$267.28	06/07/2017	06/09/2017	12200434
03/09/2017	Eastland Mem Hosp	Phys.therapy	\$426.65	\$106.66	First Health Disc	\$319.99	07/10/2017	07/11/2017	12200468
04/07/2017	Eastland Mem Hosp	Phys.therapy	\$756.02	\$189.00	First Health Disc	\$567.02	07/10/2017	07/11/2017	12200469
05/25/2017	Texas Orthopaedic Assoc	Phys.therapy	\$100.00	\$40.82	First Health Disc	\$59.18	07/10/2017	07/11/2017	12200464
05/25/2017	Texas Orthopaedic Assoc	Phys.therapy	\$50.00	\$22.70	First Health Disc	\$27.30	07/10/2017	07/11/2017	12200464
05/25/2017	Texas Orthopaedic Assoc	Phys.therapy	\$30.00	\$15.28	First Health Disc	\$14.72	07/10/2017	07/11/2017	12200464
05/26/2017	Texas Orthopaedic Assoc	Phys.therapy	\$100.00	\$40.82	First Health Disc	\$59.18	07/10/2017	07/11/2017	12200465
05/26/2017	Texas Orthopaedic Assoc	Phys.therapy	\$50.00	\$22.70	First Health Disc	\$27.30	07/10/2017	07/11/2017	12200465
05/26/2017	Texas Orthopaedic Assoc	Phys.therapy	\$30.00	\$15.28	First Health Disc	\$14.72	07/10/2017	07/11/2017	12200465
05/11/2017	Abilene Bone & Joint Clinic	Surgery	\$1,700.00	\$850.00	A-G Discount	\$850.00	07/10/2017	07/11/2017	12200470
03/09/2017	First Health	First Health Repricing	\$16.00	\$0.00		\$16.00	07/10/2017	07/11/2017	12200459
04/07/2017	First Health	First Health Repricing	\$28.35	\$0.00		\$28.35	07/10/2017	07/11/2017	12200461
05/25/2017	First Health	First Health Repricing	\$11.82	\$0.00		\$11.82	07/10/2017	07/11/2017	12200457
05/26/2017	First Health	First Health Repricing	\$11.82	\$0.00		\$11.82	07/10/2017	07/11/2017	12200458
06/09/2017	First Health	First Health Repricing	\$11.19	\$0.00		\$11.19	08/17/2017	08/18/2017	12200478
07/03/2017	First Health	First Health Repricing	\$14.25	\$0.00		\$14.25	08/17/2017	08/18/2017	12200479
06/09/2017	Tx Orthopaedic Assoc	Phys.therapy	\$100.00	\$40.82	First Health Disc	\$59.18	08/17/2017	08/18/2017	12200482
06/09/2017	Tx Orthopaedic Assoc	Medical Treatment	\$30.00	\$18.47	First Health Disc	\$11.53	08/17/2017	08/18/2017	12200482
06/09/2017	Tx Orthopaedic Assoc	Phys.therapy	\$30.00	\$15.28	First Health Disc	\$14.72	08/17/2017	08/18/2017	12200482
07/03/2017	Texas Orthopaedic Assoc	Phys.therapy	\$150.00	\$61.23	First Health Disc	\$88.77	08/17/2017	08/18/2017	12200483
07/03/2017	Texas Orthopaedic Assoc	Medical Treatment	\$30.00	\$18.47	First Health Disc	\$11.53	08/17/2017	08/18/2017	12200483
07/03/2017	Texas Orthopaedic Assoc	Phys.therapy	\$30.00	\$15.28	First Health Disc	\$14.72	08/17/2017	08/18/2017	12200483
06/28/2017	Texas Orthopaedic Assoc	Phys.therapy	\$150.00	\$61.23	First Health Disc	\$88.77	08/30/2017	09/01/2017	12200493
06/28/2017	Texas Orthopaedic Assoc	Medical Treatment	\$30.00	\$18.47	First Health Disc	\$11.53	08/30/2017	09/01/2017	12200493
06/28/2017	Texas Orthopaedic Assoc	Phys.therapy	\$30.00	\$15.28	First Health Disc	\$14.72	08/30/2017	09/01/2017	12200493
06/30/2017	Texas Orthopaedic Assoc	Phys.therapy	\$150.00	\$61.23	First Health Disc	\$88.77	08/30/2017	09/01/2017	12200493
06/30/2017	Texas Orthopaedic Assoc	Phys.therapy	\$50.00	\$22.70	First Health Disc	\$27.30	08/30/2017	09/01/2017	12200493
06/30/2017	Texas Orthopaedic Assoc	Phys.therapy	\$30.00	\$15.28	First Health Disc	\$14.72	08/30/2017	09/01/2017	12200493
06/21/2017	Texas Orthopaedic Assoc	Phys.therapy	\$50.00	\$20.41	First Health Disc	\$29.59	08/30/2017	09/01/2017	12200493
06/21/2017	Texas Orthopaedic Assoc	Phys.therapy	\$30.00	\$15.28	First Health Disc	\$14.72	08/30/2017	09/01/2017	12200493

Report Criteria:

B

5	(30 1)	6	160 h	et An	62	G	Ð 81	5	6. Eth
PHRO 094157;	外野夏南社与副 02/16/2017								
06/23/2017	Texas Orthopaedic Assoc	Phys.therapy	\$150.00	\$61.23	First Health Disc	\$88.77	08/30/2017	09/01/2017	12200493
06/23/2017	Texas Orthopaedic Assoc	Phys.therapy	\$30.00	\$15.28	First Health Disc	\$14.72	08/30/2017	09/01/2017	12200493
06/26/2017	Texas Orthopaedic Assoc	Phys.therapy	\$150.00	\$61.23	First Health Disc	\$88.77	08/30/2017	09/01/2017	12200493
06/26/2017	Texas Orthopaedic Assoc	Phys.therapy	\$30.00	\$15.28	First Health Disc	\$14.72	08/30/2017	09/01/2017	12200493
06/19/2017		Medical							
						•			

Report Criteria:

6	酬	6	#	ez Gan	in the second	4	Ð 2	80	66 Bin
PHRO 094157;	\$4599 \$\$\$\$\$								
05/23/2017	Texas Orthopaedic Assoc	Phys.therapy	\$50.00	\$22.70	First Health Disc	\$27.30	08/30/2017	09/01/2017	12200493
06/23/2017	First Health	First Health Repricing	\$11.48	\$0.00		\$11.48	08/30/2017	09/01/2017	12200487
06/26/2017	First Health	First Health Repricing	\$11.48	\$0.00		\$11.48	08/30/2017	09/01/2017	12200487
05/11/2017	Provider Alliance Network	Repricing	\$301.80	\$0.00		\$301.80	08/30/2017	09/01/2017	12200488
05/19/2017	First Health	First Health Repricing	\$8.41	\$0.00		\$8.41	08/30/2017	09/01/2017	12200487
05/23/2017	First Health	First Health Repricing	\$11.82	\$0.00		\$11.82	08/30/2017	09/01/2017	12200487
06/02/2017	First Health	First Health Repricing	\$11.82	\$0.00		\$11.82	08/30/2017	09/01/2017	12200487
06/05/2017	First Health	First Health Repricing	\$11.82	\$0.00		\$11.82	08/30/2017	09/01/2017	12200487
06/07/2017	First Health	First Health Repricing	\$14.59	\$0.00		\$14.59	08/30/2017	09/01/2017	12200487
06/28/2017	First Health	First Health Repricing	\$14.25	\$0.00		\$14.25	08/30/2017	09/01/2017	12200487
06/30/2017	First Health	First Health Repricing	\$14.88	\$0.00		\$14.88	08/30/2017	09/01/2017	12200487
03/13/2017	First Health	First Health Repricing	\$24.44	\$0.00		\$24.44	08/30/2017	09/01/2017	12200487
06/14/2017	First Health	First Health Repricing	\$11.82	\$0.00		\$11.82	08/30/2017	09/01/2017	12200487
06/16/2017	First Health	First Health Repricing	\$8.41	\$0.00		\$8.41	08/30/2017	09/01/2017	12200487
06/19/2017	First Health	First Health Repricing	\$13.43	\$0.00		\$13.43	08/30/2017	09/01/2017	12200487
06/21/2017	First Health	First Health Repricing	\$11.48	\$0.00		\$11.48	08/30/2017	09/01/2017	12200487
05/11/2017	Texas Midwest Surgery Center	Surgery	\$5,009.00	\$1,509.00	Disc:occunet	\$3,500.00	08/30/2017	09/01/2017	12200494
07/19/2017	First Health	First Health Repricing	\$45.74	\$0.00		\$45.74	10/18/2017	10/20/2017	12200514
07/19/2017	Eastland Mem Hosp	Phys.therapy	\$1,219.75	\$304.94	First Health Disc	\$914.81	10/18/2017	10/20/2017	12200522
08/02/2017	Eastland Mem Hosp	Phys.therapy	\$165.83	\$41.46	First Health Disc	\$124.37	11/08/2017	11/28/2017	12200544
08/02/2017	First Health	First Health Repricing	\$6.22	\$0.00		\$6.22	11/08/2017	11/28/2017	12200538
Bi 49094157 5			\$14,438.76	\$4,841.13		\$9,597.63			

Report Criteria:

Bi 49086589 BT

Cisco College, Policy Begin Year: 2016, Policy End Year: 2016

Ð	igen .	<u> </u>	1990	e. eh	10	1987	a		Bh Bh
91/020 078547;	ኦዶክ የተ								
10/05/2016	Abilene Bone & Joint Clinic	Mri	\$1,120.00	\$303.76	Other Ins Paid		12/07/2016	12/09/2016	12200302
				\$781.24	Write-off	\$35.00	12/07/2016	12/09/2016	12200302
10/12/2016	Abilene Bone & Joint Clinic	X-ray,Radiology	\$255.00	\$141.56	Other Ins Paid		12/07/2016	12/09/2016	12200302
				\$78.44	Write-off	\$35.00	12/07/2016	12/09/2016	12200302
10/26/2016	Abilene Bone & Joint Clinic	X-ray,Radiology	\$200.00	\$91.59	Other Ins Paid		12/20/2016	12/23/2016	12200315
				\$73.41	Write-off	\$35.00	12/20/2016	12/23/2016	12200315
11/14/2016	Abilene Bone & Joint Clinic	Medical Treatment	\$90.00	\$55.00	Other Ins Paid	\$35.00	01/26/2017	01/27/2017	12200348
11/30/2016	Abilene Bone & Joint Clinic	Medical Treatment	\$65.00	\$20.92	Other Ins Paid		02/03/2017	02/07/2017	12200367
				\$9.08	Write-off	\$35.00	02/03/2017	02/07/2017	12200367
09/23/2016	Abilene Bone & Joint Clinic	Orthopedic Appliance	\$375.00	\$13.55	Write-off	\$361.45	02/07/2017	02/10/2017	12200371
09/23/2016	Abilene Bone & Joint Clinic	Medical Treatment	\$90.00	\$55.00	Other Ins Paid	\$35.00	03/17/2017	03/21/2017	12200383
9 078547 5			\$2,195.00	\$1,623.55		\$571.45			
FIDE 19 086589;	ኦቆ§ஈቃ፥መ 10/17/2016								
10/25/2016	Abilene Bone & Joint Clinic	Medical Treatment	\$165.00	\$59.55	Other Ins Paid		02/14/2017	02/17/2017	12200373
				\$70.45	Write-off	\$35.00	02/14/2017	02/17/2017	12200373

\$165.00

\$130.00

\$35.00

B

6	(Pal)	6	16 1	et da	8	€ C	Ð	•	is: Bh
5560 0068171;	፟ኦ/ኞ§ቮቃናት መ 109/03/2016								
09/14/2016	Abilene Bone & Joint Clinic	Medical Treatment	\$90.00	\$26.76	Write-off	\$63.24	10/03/2016	10/14/2016	12200243
09/12/2016	Abilene Bone & Joint Clinic	X-ray,Radiology	\$260.00	\$121.05	Write-off	\$138.95	10/03/2016	10/14/2016	12200243
09/12/2016	Abilene Bone & Joint Clinic	Mri	\$1,120.00	\$961.70	Write-off	\$158.30	10/10/2016	10/14/2016	12200242
09/27/2016	Eastland Mem Hosp	Phys.therapy	\$259.56	\$10.69	Other Ins Paid		10/20/2016	10/21/2016	12200254
				\$105.35	Write-off	\$143.52	10/20/2016	10/21/2016	12200254
10/06/2016	Eastland Mem Hosp	Phys.therapy	\$1,413.16	\$1,167.11	Other Ins Paid		11/17/2016	11/18/2016	12200281
				\$116.40	Write-off	\$129.65	11/17/2016	11/18/2016	12200281
09/14/2016	Abilene Bone & Joint Clinic	Medical Treatment	\$650.00	\$296.32	Write-off	\$353.68	11/15/2016	11/18/2016	12200285
10/26/2016	Abilene Bone & Joint Clinic	Medical Treatment	\$65.00	\$40.38	Other Ins Paid		11/23/2016	11/23/2016	12200287
				\$20.14	Write-off	\$4.48	11/23/2016	11/23/2016	12200287
11/16/2016	Abilene Bone & Joint Clinic	Medical Treatment	\$65.00	\$40.38	Other Ins Paid		12/20/2016	12/23/2016	12200313
				\$20.14	Write-off	\$4.48	12/20/2016	12/23/2016	12200313
11/15/2016	Eastland Mem Hosp	Phys.therapy	\$353.29	\$291.78	Other Ins Paid		12/29/2016	12/30/2016	12200320
				\$29.10	Write-off	\$32.41	12/29/2016	12/30/2016	12200320
10/04/2016	Abilene Bone & Joint Clinic	Medical Treatment	\$90.00	\$66.96	Other Ins Paid		12/29/2016	12/30/2016	12200318
				\$15.60	Write-off	\$7.44	12/29/2016	12/30/2016	12200318
12/01/2016	Eastland Mem Hosp	Phys.therapy	\$302.82	\$250.10	Other Ins Paid		01/23/2017	01/24/2017	12200331
				\$24.94	Write-off	\$27.78	01/23/2017	01/24/2017	12200331
03/31/2017	Hendrick Medical Center	Mri	\$3,671.73	\$2,540.41	Write-off	\$1,131.32	05/03/2017	05/05/2017	12200413
01/25/2017	Abilene Bone & Joint Clinic	Medical Treatment	\$65.00	\$20.14	Write-off	\$44.86	07/10/2017	07/11/2017	12200462
06/01/2017	MHHS Sugar Land Hospital	Phys.therapy	\$8,553.25	\$4,733.29	Write-off		07/24/2017	07/25/2017	12200473
				\$3,522.38	Other Ins Paid	\$297.58	07/24/2017	07/25/2017	12200473
B 49068171 5			\$16,958.81	\$14,421.12		\$2,537.69			

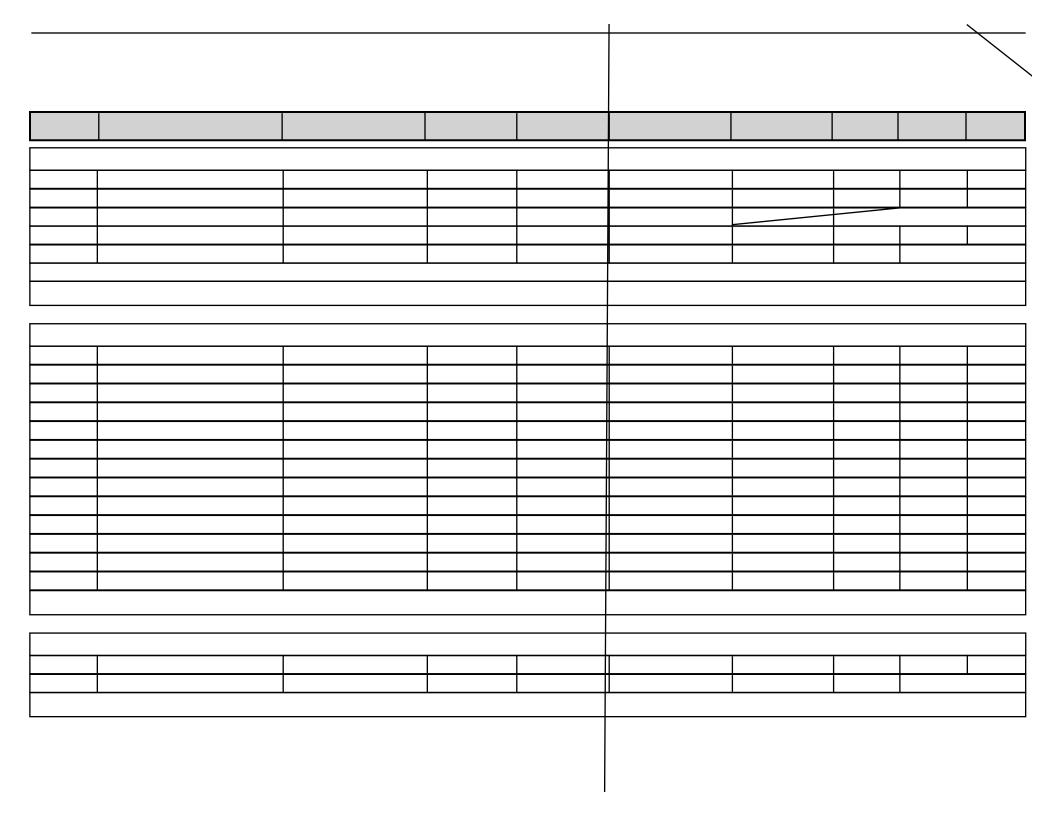
Report Criteria:

6	(Pair	6	160	e en	徽	®	Ð 82	80	is bh
æ									

						1			
					<u> </u>	<u> </u> 			
				-					
					1				

9

8 Đ	i ji bh	6	18 h	ēt An	80	G	Ð 2	5	66 Eth
6509 111785; 5	M597940 07/12/2017								
07/18/2017	Dallas Nephrology Associates	Ph.visit In-hos	\$244.00	\$119.62	Primary Adjustm	\$124.38	12/15/2017	12/19/2017	12200560
07/22/2017	Dallas Nephrology Associates	Ph.visit In-hos	\$165.00	\$78.25	Primary Adjustm	\$86.75	12/15/2017	12/19/2017	12200560
07/21/2017	Dallas Nephrology Associates	Medical Treatment	\$545.00	\$442.13	Primary Adjustm	\$102.87	12/15/2017	12/19/2017	12200560
07/16/2017	Dallas Nephrology Associates	Ph.visit In-hos	\$244.00	\$119.62	Primary Adjustm	\$124.38	12/15/2017	12/19/2017	12200560
07/15/2017	Dallas Nephrology Associates	Ph.visit In-hos	\$244.00	\$119.62	Primary Adjustm	\$124.38	12/15/2017	12/19/2017	12200560
08/10/2017	Dallas Nephrology Associates	Medical Treatment	\$175.00	\$126.08	Primary Adjustm	\$48.92	12/15/2017	12/19/2017	12200560
07/14/2017	Dallas Nephrology Associates	Consultation	\$425.00	\$159.64	Primary Adjustm	\$265.36	12/15/2017	12/19/2017	12200560
08/10/2017	Dallas Nephrology Associates	Medical Treatment	\$175.00	\$126.08	Primary Adjustm	\$48.92	12/15/2017	12/19/2017	12200560
07/24/2017	Dallas Nephrology Associates	Medical Treatment	\$545.00	\$442.13	Primary Adjustm	\$102.87	12/15/2017	12/19/2017	12200560
07/23/2017	Dallas Nephrology Associates	Ph.visit In-hos	\$165.00	\$78.25	Primary Adjustm	\$86.75	12/15/2017	12/19/2017	12200560
08/18/2017	Dallas Nephrology Associates	Surgery	\$523.00	\$263.59	Primary Adjustm	\$259.41	12/15/2017	12/19/2017	12200560
07/25/2017	Dallas Nephrology Associates	Ph.visit In-hos	\$165.00	\$78.25	Primary Adjustm	\$86.75	12/15/2017	12/19/2017	12200560
07/17/2017	Dallas Nephrology Associates	Ph.visit In-hos	\$244.00	\$119.62	Primary Adjustm	\$124.38	12/15/2017	12/19/2017	12200560
07/28/2017	Dallas Nephrology Associates	Medical Treatment	\$545.00	\$442.13	Primary Adjustm	\$102.87	12/15/2017	12/19/2017	12200560
07/14/2017	First Health	First Health Repricing	\$10.52	\$0.00		\$10.52	12/27/2017	12/29/2017	12200563
07/15/2017	First Health	First Health Repricing	\$4.52	\$0.00		\$4.52	12/27/2017	12/29/2017	12200563
07/16/2017	First Health	First Health Repricing	\$3.37	\$0.00		\$3.37	12/27/2017	12/29/2017	12200563
07/21/2017	First Health	First Health Repricing	\$10.12	\$0.00		\$10.12	12/27/2017	12/29/2017	12200563
07/18/2017	First Health	First Health Repricing	\$6.75	\$0.00		\$6.75	12/27/2017	12/29/2017	12200563
07/15/2017	Healthtexas Provider Network	Medical Treatment	\$1,076.00	\$740.70	Primary Adjustm	\$335.30	12/27/2017	12/29/2017	12200565
07/20/2017	Healthtexas Provider Network	Ph.visit In-hos	\$110.00	\$22.49	First Health Disc	\$87.51	12/27/2017	12/29/2017	12200565
07/19/2017	Healthtexas Provider Network	Ph.visit In-hos	\$110.00	\$22.49	First Health Disc	\$87.51	12/27/2017	12/29/2017	12200565
07/25/2017	Healthtexas Provider Network	Ph.visit In-hos	\$195.00	\$55.09	First Health Disc	\$139.91	12/27/2017	12/29/2017	12200565
07/24/2017	Healthtexas Provider Network	Ph.visit In-hos	\$110.00	\$22.49	First Health Disc	\$87.51	12/27/2017	12/29/2017	12200565
07/21/2017	Healthtexas Provider Network	Ph.visit In-hos	\$110.00	\$22.49	First Health Disc	\$87.51	12/27/2017	12/29/2017	12200565
07/17/2017	Healthtexas Provider Network	Ph.visit In-hos	\$110.00	\$22.49	First Health Disc	\$87.51	12/27/2017	12/29/2017	12200565
07/14/2017	Healthtexas Provider Network	Ph.visit In-hos	\$315.00	\$70.11	First Health Disc	\$244.89	12/27/2017	12/29/2017	12200565
07/15/2017	Healthtexas Provider Network	Ph.visit In-hos	\$85.00	\$30.13	First Health Disc	\$54.87	12/27/2017	12/29/2017	12200565
07/16/2017	Healthtexas Provider Network	Ph.visit In-hos	\$110.00	\$22.49	First Health Disc	\$87.51	12/27/2017	12/29/2017	12200565
07/23/2017	Healthtexas Provider Network	Ph.visit In-hos	\$85.00	\$30.13	First Health Disc	\$54.87	12/27/2017	12/29/2017	12200565
07/22/2017	Healthtexas Provider Network	Ph.visit In-hos	\$85.00	\$30.13	First Health Disc	\$54.87	12/27/2017	12/29/2017	12200565
07/18/2017	Healthtexas Provider Network	Ph.visit In-hos	\$110.00	\$22.49	First Health Disc	\$87.51	12/27/2017	12/29/2017	12200565
07/23/2017	First Health	First Health Repricing	\$9.04	\$0.00		\$9.04	12/27/2017	12/29/2017	12200563

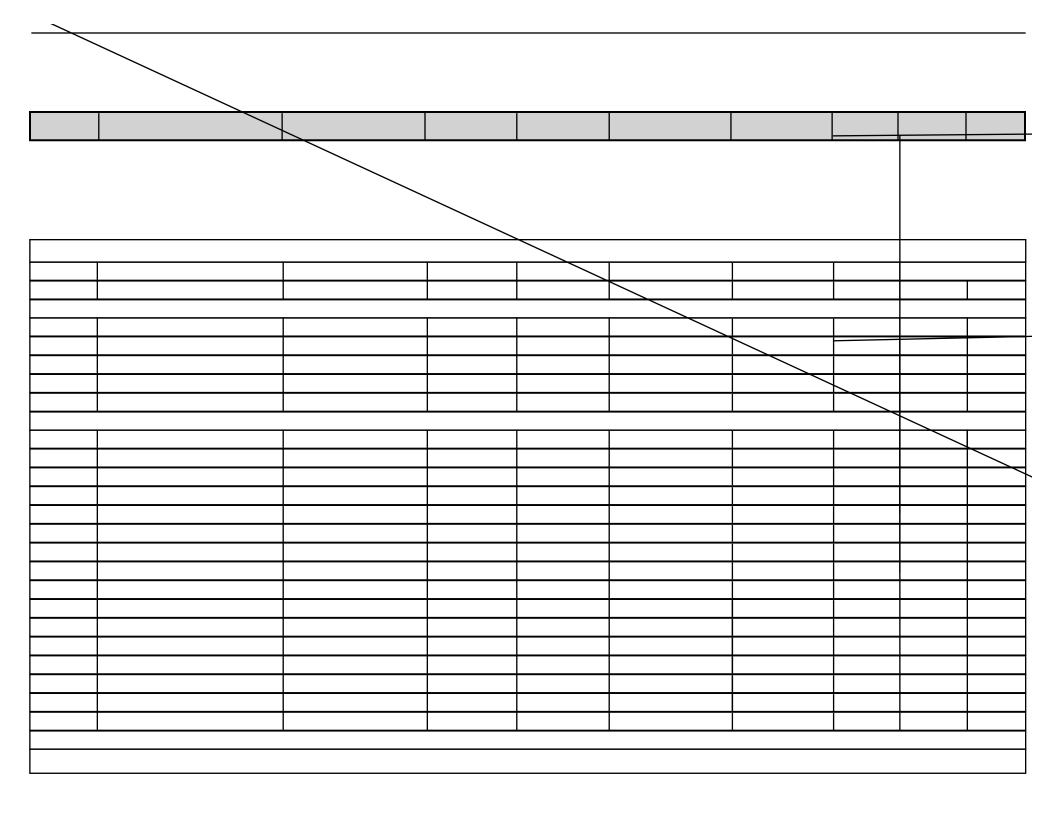


3/7/2019 11:54:10 AM Page 28 of 30 A CEA , **b**

Pay Dates: 08/01/2016 - 02/28/2019

Report Criteria: Cisco College, Policy Begin Year: 2016, Policy End Year: 2016									
6	(Pain	6	160	et da	8 2	a	Ð		is Bh
阿爾德 098646; 沙塔哥哈 森島03/29/2017									
04/10/2017	Abilene Bone & Joint Clinic	Medical Treatment	\$314.00	\$74.55	Other Ins Paid		06/07/2017	06/09/2017	12200429
				\$219.45	Write-off	\$20.00	06/07/2017	06/09/2017	12200429
B 49098646 5			\$314.00	\$294.00		\$20.00			
50 294.00)5	-130858 á 109 孙明 明3 年孙 03/29/2014 订 02 -31	1 769 143 (14/10/2017) 1969 3704 0 (1869) 1	1 77)16938 0 (112200429) F 03085 0 E -28274\$	314.00)18.629 0 75 4.00)18.62	9 0 (1 6/07/2017)14 j 3441 0	u 2\$294.00)-343	7 0 8145106/09/	2017)29)3704 0

·			·		·			·



							•	•	

								<u>- </u>

Claims History Report

Report Criteria: Cisco College, Policy Begin Year: 2017, Policy End Year: 2017

Pay Dates: 08/01/2017 - 02/28/2019

Service Date	Payee Name	Coverage	Amount Claimed	Reduction Amount	Reduction Reason	Amount Paid	Date Received	Check Date	Check Number	
Farmer, Rebec	Farmer, Rebecca; Claim: AGA-0144332; Activity: Womens Basketball; Diagnosis: Pain; Anatomy: R-knee; Date Incurred: 02/15/2018									
02/16/2018	Abilene Bone & Joint Clinic	X-ray,Radiology	\$113.00	\$9.07	Other Ins Paid		05/09/2018	05/11/2018	12200631	
				\$53.93	Primary Adjustm	\$50.00	05/09/2018	05/11/2018	12200631	
02/27/2018	Abilene Bone & Joint Clinic	Medical Treatment	\$213.00	\$36.61	Other Ins Paid		05/09/2018	05/11/2018	12200631	
				\$126.39	Primary Adjustm	\$50.00	05/09/2018	05/11/2018	12200631	
02/16/2018	Abilene Bone & Joint Clinic	Mri	\$1,120.00	\$951.36	Primary Adjustm	\$168.64	05/09/2018	05/11/2018	12200631	
Claim # AGA-0	144332 Totals :		\$1,446.00	\$1,177.36		\$268.64				

Garza, Nicolas;	Garza, Nicolas; Claim: AGA-0133637; Activity: Mens Baseball; Diagnosis: Pain; Anatomy: L-toe; Date Incurred: 11/08/2017								
12/06/2017	Abilene Bone & Joint Clinic	Orthopedic Appliance	\$300.00	\$138.44	Primary Adjustm	\$161.56	02/20/2018	02/21/2018	12200592
12/07/2017	Abilene Bone & Joint Clinic	X-ray,Radiology	\$404.00	\$264.39	Primary Adjustm	\$139.61	02/20/2018	02/21/2018	12200592
12/14/2017	Abilene Bone & Joint Clinic	X-ray,Radiology	\$303.00	\$199.63	Primary Adjustm	\$103.37	02/20/2018	02/21/2018	12200592
11/15/2017	Abilene Bone & Joint Clinic	Mri	\$1,120.00	\$905.23	Primary Adjustm	\$214.77	02/20/2018	02/21/2018	12200592
12/06/2017	Abilene Bone & Joint Clinic	X-ray,Radiology	\$303.00	\$199.63	Primary Adjustm	\$103.37	02/20/2018	02/21/2018	12200592
01/22/2018	Abilene Bone & Joint Clinic	X-ray,Radiology	\$303.00	\$199.63	Primary Adjustm	\$103.37	03/20/2018	03/23/2018	12200607
02/14/2018	Abilene Bone & Joint Clinic	X-ray,Radiology	\$303.00	\$199.63	Primary Adjustm	\$103.37	04/03/2018	04/04/2018	12200613
02/05/2018	Abilene Bone & Joint Clinic	X-ray,Radiology	\$216.00	\$143.02	Primary Adjustm	\$72.98	04/18/2018	04/20/2018	12200621
03/12/2018	Abilene Bone & Joint Clinic	Medical Treatment	\$213.00	\$137.58	Primary Adjustm	\$75.42	05/09/2018	05/11/2018	12200628
03/09/2018	Abilene Bone & Joint Clinic	X-ray,Radiology	\$303.00	\$199.63	Primary Adjustm	\$103.37	05/14/2018	05/15/2018	12200634
Claim # AGA-0133637 Totals :			\$3,768.00	\$2,586.81	_	\$1,181.19			

	Garza, Nicolas; Claim: AGA-0157116; Activity: Mens Baseball; Diagnosis: Pain; Anatomy: R-ankle; Date Incurred: 04/28/2018									
	05/04/2018	Abilene Bone & Joint Clinic	X-ray,Radiology	\$303.00	\$197.24	Primary Adjustm	\$105.76	02/13/2019	02/22/2019	12200756
Ī	Claim # AGA-0	157116 Totals :		\$303.00	\$197.24		\$105.76			

Report Criteria: Cisco College, Policy Begin Year: 2017, Policy End Year: 2017

Service Date	Payee Name	Coverage	Amount Claimed	Reduction Amount	Reduction Reason	Amount Paid	Date Received	Check Date	Check Number
Gawryszewski,	Cali; Claim: AGA-0117804; Activity: Women	ns Volleyball; Diagnosis: Pain; Ana	tomy: L-lower Leg; Da	ate Incurred: 08/16/201	17				
08/29/2017		X-ray,Radiology	12Oth	311I(AnReceived)	Primary Adjustm			12/08/2017	12200556
							1		
							<u> </u>		
									-
		1	T	T	1	ī	1	1	T
									

Report Criteria: Cisco College, Policy Begin Year: 2017, Policy End Year: 2017

Report Crite	eport Criteria: Cisco College, Policy Begin Year: 2017, Policy End Year: 2017 Service Payee Name Coverage Amount Claimed Reduction Reduction Reason Amount Paid Date Check Date Check										
Service Date	Payee Name	Coverage	Amount Claimed	Reduction Amount	Reduction Reason	Amount Paid	Date Received	Check Date	Check Number		
Gisa, Elise; Cl	laim: AGA-0122265; Activity: Mens Football;	Diagnosis: Pain; Anatomy: L-hand;	; Date Incurred: 10/03/	2017							
10/04/2017	Abilene Bone & Joint Clinic	X-ray,Radiology	\$402.00	\$234.49	Primary Adjustm	\$167.51	06/14/2018	06/15/2018	12200660		
Claim # AGA-0	122265 Totals :		\$402.00	\$234.49		\$167.51					
Gomez, Mariah	h; Claim: AGA-0144575; Activity: Womens Se	oftball; Diagnosis: Pain; Anatomy:	L-knee; Date Incurred	: 01/27/2018							
02/05/2018	Abilene Bone & Joint Clinic	X-ray,Radiology	\$427.00	\$277.16	Primary Adjustm	\$149.84	05/14/2018	05/15/2018	12200635		
Claim # AGA-0	144575 Totals :		\$427.00	\$277.16		\$149.84					
Green, Tony; Claim: AGA-0146539; Activity: Mens Football; Diagnosis: Pain; Anatomy: Clavical; Date Incurred: 03/29/2018											
04/02/2018	Abilene Bone & Joint Clinic	X-ray,Radiology	\$409.00	\$88.44	Other Ins Paid		06/14/2018	06/15/2018	12200655		
				\$239.20	Primary Adjustm	\$81.36	06/14/2018	06/15/2018	12200655		
Claim # AGA-0	146539 Totals :		\$409.00	\$327.64		\$81.36					
Guzman, Gabr	riel; Claim: AGA-0127851; Activity: Mens Bas	seball; Diagnosis: Pain; Anatomy: I	R-wrist; Date Incurred:	10/17/2017							
11/08/2017	Imaging Associates Of Abilene	Mri	\$1,065.00	\$587.46	Primary Adjustm	\$477.54	01/02/2018	01/03/2018	12200566		
11/20/2017	Abilene Bone & Joint Clinic	Outpatient	\$523.00	\$270.85	Primary Adjustm	\$252.15	02/01/2018	02/02/2018	12200580		
12/04/2017	Abilene Bone & Joint Clinic	Medical Treatment	\$126.00	\$69.22	Primary Adjustm	\$56.78	02/01/2018	02/02/2018	12200580		
12/04/2017	Abilene Bone & Joint Clinic	Orthopedic Appliance	\$75.00	\$3.95	Primary Adjustm	\$71.05	02/15/2018	02/16/2018	12200586		
10/19/2017	Abilene Bone & Joint Clinic	Orthopedic Appliance	\$75.00	\$3.95	Primary Adjustm	\$71.05	02/15/2018	02/16/2018	12200586		
10/19/2017	Abilene Bone & Joint Clinic	X-ray,Radiology	\$415.00	\$228.23	Primary Adjustm	\$186.77	02/20/2018	02/21/2018	12200589		
11/02/2017	Abilene Bone & Joint Clinic	Medical Treatment	\$213.00	\$117.35	Primary Adjustm	\$95.65	03/20/2018	03/23/2018	12200606		
Claim # AGA-0	127851 Totals :		\$2,492.00	\$1,281.01		\$1,210.99					
Guzman, Gabe	e; Claim: AGA-0145013; Activity: Mens Base	ball; Diagnosis: Pain; Anatomy: L-	ankle; Date Incurred: (03/10/2018							
03/13/2018	Abilene Bone & Joint Clinic	X-ray,Radiology	\$303.00	\$166.82	Primary Adjustm	\$136.18	06/14/2018	06/15/2018	12200663		
03/13/2018	Abilene Bone & Joint Clinic	Orthopedic Appliance	\$300.00	\$60.00	First Health Disc	\$240.00	06/14/2018	06/15/2018	12200663		
03/13/2018	First Health	First Health Repricing	\$9.00	\$0.00		\$9.00	06/14/2018	06/15/2018	12200651		
03/29/2018	Abilene Bone & Joint Clinic	Phys.therapy	\$486.00	\$332.40	Primary Adjustm	\$153.60	08/06/2018	08/07/2018	12200686		
03/29/2018	Abilene Bone & Joint Clinic	X-ray,Radiology	\$90.00	\$49.47	Primary Adjustm	\$40.53	09/25/2018	09/28/2018	12200706		
Claim # AGA-0	145013 Totals :		\$1,188.00	\$608.69		\$579.31					

			<u>-</u>		
	_		_		

				1								

Pay Dates: 08/01/2017 - 02/28/2019

Report Criteria:

Cisco College, Policy Begin Year: 2017, Policy End Year: 2017

Service Date	Payee Name	Coverage	Amount Claimed	Reduction Amount	Reduction Reason	Amount Paid	Date Received	Check Date	Check Number
Martin, Hannah	; Claim: AGA-0144916; Activity: Womens Ro	odeo; Diagnosis: Pain; Anatomy: R	R-elbow; Date Incurred	d: 01/24/2018					
03/09/2018	Imaging Associates Of Abilene	Mri	\$1,065.00	\$608.13	Primary Adjustm	\$456.87	05/14/2018	05/15/2018	12200637
03/01/2018	Abilene Bone & Joint Clinic	X-ray,Radiology	\$394.00	\$86.66	Other Ins Paid		05/31/2018	06/01/2018	12200644
				\$256.09	Primary Adjustm	\$51.25	05/31/2018	06/01/2018	12200644
Claim # AGA-01	144916 Totals :	\$1,459.00	\$950.88		\$508.12				

Claims History Report

Mccook, Gage;	; Claim: AGA-0153083; Activity: Mens Footba	all; Diagnosis։ Pain; Anatomy։ R-սլ	pper Leg; Date Incurr	ed: 04/11/2018					
04/23/2018	Airrosti Rehab Centers LLC	Medical Treatment	\$400.00	\$82.39	Other Ins Paid		07/24/2018	07/27/2018	12200685
				\$257.61	Primary Adjustm	\$60.00	07/24/2018	07/27/2018	12200685
04/20/2018	Airrosti Rehab Centers LLC	Medical Treatment	\$400.00	\$82.39	Other Ins Paid		07/24/2018	07/27/2018	12200685
				\$257.61	Primary Adjustm	\$60.00	07/24/2018	07/27/2018	12200685
04/17/2018	Airrosti Rehab Centers LLC	Medical Treatment	\$400.00	\$82.39	Other Ins Paid		07/24/2018	07/27/2018	12200685
				\$257.61	Primary Adjustm	\$60.00	07/24/2018	07/27/2018	12200685
05/01/2018	Airrosti Rehab Centers LLC	Medical Treatment	\$400.00	\$82.39	Other Ins Paid		07/24/2018	07/27/2018	12200685
				\$257.61	Primary Adjustm	\$60.00	07/24/2018	07/27/2018	12200685
04/27/2018	Airrosti Rehab Centers LLC	Medical Treatment	\$400.00	\$82.39	Other Ins Paid		07/24/2018	07/27/2018	12200685
				\$257.61	Primary Adjustm	\$60.00	07/24/2018	07/27/2018	12200685
Claim # AGA-01	153083 Totals :		\$1,700.00		\$300.00				

McFarland, La	McFarland, LaDarian; Claim: AGA-0122107; Activity: Mens Football; Diagnosis: Pain; Anatomy: L-toe; Date Incurred: 10/14/2017										
10/18/2017 Imaging Associates Of Abilene Mri \$1,065.00 \$319.80 Other Ins Paid 11/21/2017 11/28/2017 12200545											
	\$608.14 Primary Adjustm \$137.06 11/21/2017 11/28/2017 12200545										
Claim # AGA-0122107 Totals : \$1,065.00 \$927.94 \$137.06											

Pay Dates: 08/01/2017 - 02/28/2019

A-G Administrators , Inc. Claims History Report

Page 11 of 23

Report Criteria:

Cisco College, Policy Begin Year: 2017, Policy End Year: 2017

Service Date	Payee Name	Coverage	Amount Claimed	Reduction Amount	Reduction Reason	Amount Paid	Date Received	Check Date	Check Number		
McFarland, Ladarian; Claim: AGA-0126162; Activity: Mens Football; Diagnosis: Pain; Anatomy: L-shoulder; Date Incurred: 10/14/2017											
10/16/2017	Abilene Bone & Joint Clinic	X-ray,Radiology	\$424.00	\$97.72	Other Ins Paid		02/27/2018	02/27/2018	12200593		
				\$284.39	Primary Adjustm	\$41.89	02/27/2018	02/27/2018	12200593		
11/16/2017	Texas Midwest Surgery Center	Surgery	\$5,500.00	\$2,322.86	Other Ins Paid		03/20/2018	03/23/2018	12200609		
				\$2,563.66	Primary Adjustm	\$613.48	03/20/2018	03/23/2018	12200609		
10/31/2017		Medical Treatment			Other Ins Paid						
		-	'			•			<u>I</u>		
	•	•									

Report Criteria: Cisco College, Policy Begin Year: 2017, Policy End Year: 2017

Service Date	Payee Name	Coverage	Amount Claimed	Reduction Amount	Reduction Reason	Amount Paid	Date Received	Check Date	Check Number			
	Mendez, Astrid; Claim: AGA-0124463; Activity: Womens Soccer; Diagnosis: Pain; Anatomy: R-ankle; Date Incurred: 09/18/2017											
12/05/2017	12/05/2017 Abilene Bone & Joint Clinic Phys.therapy \$306.00 \$89.95 Other Ins Paid 03/13/2018 03/16/2018 12200602											
				\$171.05	Primary Adjustm	\$45.00	03/13/2018	03/16/2018	12200602			
10/31/2017	Abilene Bone & Joint Clinic	Phys.therapy	\$250.00	\$68.14	Other Ins Paid		03/13/2018	03/16/2018	12200602			
				\$136.86	Primary Adjustm	\$45.00	03/13/2018	03/16/2018	12200602			
11/29/2017	Abilene Bone & Joint Clinic	Phys.therapy	\$306.00	\$89.95	Other Ins Paid		03/13/2018	03/16/2018	12200602			
				\$171.05	Primary Adjustm	\$45.00	03/13/2018	03/16/2018	12200602			
11/09/2017	Abilene Bone & Joint Clinic	Phys.therapy	\$306.00	\$89.95	Other Ins Paid		03/13/2018	03/16/2018	12200602			
				\$171.05	Primary Adjustm	\$45.00	03/13/2018	03/16/2018	12200602			
Claim # AGA-0	124463 Totals :		\$5,608.00	\$4,420.62		\$1,187.38						

Mitchell, Jazmy	n; Claim: AGA-0114999; Activity: Womens	s Volleyball; Diagnosis: Pain; Anator	my: Thumb; Date Incur	red: 08/21/2017					
08/24/2017	Abilene Bone & Joint Clinic	Medical Treatment	\$314.00	\$85.79	Other Ins Paid		10/12/2017	10/13/2017	12200507
				\$168.21	Primary Adjustm	\$60.00	10/12/2017	10/13/2017	12200507
08/25/2017	Imaging Associates Of Abilene	Mri	\$1,065.00	\$258.66	Primary Adjustm	\$806.34	10/12/2017	10/13/2017	12200510
08/31/2017	Abilene Bone & Joint Clinic	Medical Treatment	\$213.00	\$35.78	Other Ins Paid		02/07/2018	02/09/2018	12200581
				\$117.22	Primary Adjustm	\$60.00	02/07/2018	02/09/2018	12200581
12/12/2017	Abilene Bone & Joint Clinic	Medical Treatment	\$126.00	\$66.21	Primary Adjustm	\$59.79	02/27/2018	03/02/2018	12200595
01/04/2018	Dallas Anesthesiology Associates Pa	Anesthesia	\$1,630.00	\$626.20	Other Ins Paid		04/03/2018	04/04/2018	12200615
				\$870.00	Primary Adjustm	\$133.80	04/03/2018	04/04/2018	12200615
01/04/2018	North Central Surgical Center	Operating Room	\$17,433.66	\$4,592.01	Other Ins Paid		05/02/2018	05/04/2018	12200627
				\$10,693.66	Primary Adjustm	\$2,147.99	05/02/2018	05/04/2018	12200627
01/04/2018	Erreka Campbell	Prescriptions	\$10.00	\$0.00		\$10.00	06/01/2018	06/05/2018	12200647
08/24/2017	First Health	First Health Repricing	\$4.50	\$0.00		\$4.50	06/15/2018	06/15/2018	12200649
01/04/2018	Jazmyn Mitchell	Surgery	\$1,632.00	\$592.85	Other Ins Paid		06/15/2018	06/15/2018	12200662
				\$890.94	Primary Adjustm	\$148.21	06/15/2018	06/15/2018	12200662
12/29/2017	Jazmyn Mitchell	Consultation	\$312.00	\$78.34	Other Ins Paid		06/15/2018	06/15/2018	12200662
				\$173.66	Primary Adjustm	\$60.00	06/15/2018	06/15/2018	12200662
01/12/2018	Jazmyn Mitchell	Surgery	\$202.00	\$39.44	Other Ins Paid		06/15/2018	06/15/2018	12200662
				\$102.56	Primary Adjustm	\$60.00	06/15/2018	06/15/2018	12200662
08/24/2017	Abilene Bone & Joint Clinic	Orthopedic Appliance	\$150.00	\$30.00	First Health Disc	\$120.00	06/15/2018	06/15/2018	12200657
Claim # AGA-0	114999 Totals :		\$23,092.16	\$19,421.53		\$3,670.63			

Cisco College, Policy Begin Year: 2017, Policy End Year: 2017

Report Criteria: Cisco College, Policy Begin Year: 2017, Policy End Year: 2017

Service Date	Payee Name	Coverage	Amount Claimed	Reduction Amount	Reduction Reason	Amount Paid	Date Received	Check Date	Check Number			
Obi, Desmond;	Obi, Desmond; Claim: AGA-0114092; Activity: Mens Football; Diagnosis: Pain; Anatomy: L-shoulder; Date Incurred: 09/02/2017											
10/12/2017	Texas Midwest Surgery Center	Surgery	\$5,500.00	\$2,436.34	Other Ins Paid		01/24/2018	01/26/2018	12200574			
				\$2,563.66	Primary Adjustm	\$500.00	01/24/2018	01/26/2018	12200574			
09/05/2017	Abilene Bone & Joint Clinic	Medical Treatment	\$314.00	\$96.23	Other Ins Paid		04/03/2018	04/04/2018	12200611			
				\$202.77	Primary Adjustm	\$15.00	04/03/2018	04/04/2018	12200611			
09/06/2017	Imaging Associates Of Abilene	Mri	\$1,065.00	\$479.42	First Health Disc	\$585.58	04/18/2018	04/20/2018	12200622			
09/06/2017	First Health	First Health Repricing	\$71.91	\$0.00		\$71.91	04/18/2018	04/20/2018	12200620			
03/19/2018	Abilene Bone & Joint Clinic	Medical Treatment	\$126.00	\$30.03	Other Ins Paid		05/29/2018	05/30/2018	12200641			
				\$80.97	Primary Adjustm	\$15.00	05/29/2018	05/30/2018	12200641			
04/09/2018	Abilene Bone & Joint Clinic	Medical Treatment	\$126.00	\$30.03	Other Ins Paid		06/14/2018	06/15/2018	12200652			
				\$80.97	Primary Adjustm	\$15.00	06/14/2018	06/15/2018	12200652			
09/12/2017	Abilene Bone & Joint Clinic	Medical Treatment	\$313.00	\$95.50	Other Ins Paid		07/24/2018	07/27/2018	12200684			
				\$202.50	Primary Adjustm	\$15.00	07/24/2018	07/27/2018	12200684			
08/01/2018	Abilene Bone & Joint Clinic	Medical Treatment	\$126.00	\$30.03	Other Ins Paid		10/22/2018	10/23/2018	12200718			
				\$80.97	Primary Adjustm	\$15.00	10/22/2018	10/23/2018	12200718			
Claim # AGA-0 ²	114092 Totals :		\$7,641.91	\$6,409.42		\$1,232.49						

Report Criteria: Cisco College, Policy Begin Year: 2017, Policy End Year: 2017

Service Date	Payee Name	Coverage	Amount Claimed	Reduction Amount	Reduction Reason	Amount Paid	Date Received	Check Date	Check Number
Parks, Aaron;	Claim: AGA-0143328; Activity: Mens Baseba	l; Diagnosis: Pain; Anatomy: Head	d; Date Incurred: 02/24	4/2018					
02/25/2018	Eastland Mem Hosp	Emrg.room	\$1,387.30	\$412.47	Primary Adjustm	\$974.83	06/14/2018	06/15/2018	12200664
02/25/2018	C3(Anattic)56j -13085 0t	Cat Scan			Primary Adjustm			06/26/2018	12200668
									-
	I								
	1						<u> </u>	I	—

	-	

Report Criteria: Cisco College, Policy Begin Year: 2017, Policy End Year: 2017

Service Date	Payee Name	Coverage	Amount Claimed	Reduction Amount	Reduction Reason	Amount Paid	Date Received	Check Date	Check Number
Rodriguez, John; Claim: AGA-0146392; Activity: Mens Baseball; Diagnosis: Pain; Anatomy: R-elbow; Date Incurred: 03/19/2018									
03/23/2018	Abilene Bone & Joint Clinic	Medical Treatment	\$217.00	\$37.25	Other Ins Paid		05/21/2018	05/22/2018	12200638
				\$139.75	Primary Adjustm	\$40.00	05/21/2018	05/22/2018	12200638
03/23/2018	Imaging Associates Of Abilene	Mri	\$1,065.00	\$356.87	Other Ins Paid		05/21/2018	05/22/2018	12200640
				\$608.13	Primary Adjustm	\$100.00	05/21/2018	05/22/2018	12200640
03/27/2018	Abilene Bone & Joint Clinic	Medical Treatment	\$126.00	\$5.03	Other Ins Paid		05/29/2018	05/30/2018	12200643
				\$80.97	Primary Adjustm	\$40.00	05/29/2018	05/30/2018	12200643
Claim # AGA-0146392 Totals : \$1,408.00 \$1,228.00 \$180.00									

S	Scherer, Amber; Claim: AGA-0130241; Activity: Womens Volleyball; Diagnosis: Disorder; Anatomy: Thoracic; Date Incurred: 09/14/2017									
	10/16/2017	Joe Devin Koenig Dc	Phys.therapy	\$345.00	\$102.26	Other Ins Paid		01/18/2018	01/19/2018	12200570
					\$122.74	Primary Adjustm	\$120.00	01/18/2018	01/19/2018	12200570
Claim # AGA-0130241 Totals : \$40.00 \$345.00										

			·	

Report Criteria: Cisco College, Policy Begin Year: 2017, Policy End Year: 2017

	GA-0143898; Activity: Womens Sof	ftball; Diagnosis: Injury, Unspecified Medical Treatment	d; Anatomy: R-shoulde	er; Date Incurred: 01/1	5/2018 Other Ins Paid		07/20/2018	12200680
01/24/2018 Abilene	Bone & Joint Clinic	Medical Treatment			Other Ins Paid		07/20/2018	12200680
								12200680
			1					
		1				 		
						 		
		1				 		
								$\overline{}$

3/7/2019 11:54:44 AM

Pay Dates: 08/01/2017 - 02/28/2019

A-G Administrators , Inc.

Page 20 of 23

Claims History Report

Report Criteria:

Cisco College, Policy Begin Year: 2017, Policy End Year: 2017

Service									

Service Date	Payee Name	Coverage	Amount Claimed	Reduction Amount	Reduction Reason	Amount Paid	Date Received	Check Date	Check Number
Whittington, Ar	nyah; Claim: AGA-0118230; Activity: W	/omens Basketball; Diagnosis: Pain;	Anatomy: R-knee; Date Inc	curred: 08/29/2017					
08/31/2017	Abilene Bone & Joint Clinic	Medical Treatment	\$314.00	\$96.29	Other Ins Paid		12/07/2017	12/08/2017	12200553
				\$172.71	Primary Adjustm	\$45.00	12/07/2017	12/08/2017	12200553
Claim # AGA-0	118230 Totals :		\$314.00	\$269.00		\$45.00			
1400 10 84 00	OL: 404 0445040 A (C) M	D		1.00/04/0040					
•	ew; Claim: AGA-0145046; Activity: Me				Lau I B.:	1	05/11/0010	05/45/0040	
03/05/2018	Abilene Bone & Joint Clinic	X-ray,Radiology	\$323.00	\$85.70			05/14/2018	05/15/2018	12200632
				·	Primary Adjustm	\$21.42	05/14/2018	05/15/2018	12200632
Claim # AGA-0	145046 Totals :		\$323.00	\$301.58		\$21.42			
Zedik, Gretche	n; Claim: AGA-0113324; Activity: Won	nens Volleyball; Diagnosis: Pain; Ar	natomy: L-foot; Date Incurred	l: 08/16/2017					
08/25/2017	Abilene Bone & Joint Clinic	Medical Treatment	\$314.00	\$71.23	Other Ins Paid		10/02/2017	10/03/2017	1220050
				\$202.77	Primary Adjustm	\$40.00	10/02/2017	10/03/2017	1220050
08/25/2017	Abilene Bone & Joint Clinic	Medical Treatment	\$300.00	\$128.87	Other Ins Paid		11/15/2017	11/28/2017	1220054
				\$138.92	Primary Adjustm	\$32.21	11/15/2017	11/28/2017	12200540
Claim # AGA-0	113324 Totals :	•	\$614.00	\$541.79		\$72.21			
Zeno, Tia; Cla	im: AGA-0152902; Activity: Womens B	asketball; Diagnosis: Pain; Anatom							1
04/23/2018	Abilene Bone & Joint Clinic	Medical Treatment	\$314.00	\$92.28	Other Ins Paid		07/16/2018	07/20/2018	12200677
				\$171.72	, ,	\$50.00	07/16/2018	07/20/2018	12200677
04/30/2018	Abilene Bone & Joint Clinic	Mri	\$1,120.00	\$168.21	Other Ins Paid		07/16/2018	07/20/2018	1220067
				\$901.79	, ,	\$50.00	07/16/2018	07/20/2018	1220067
09/24/2018	Abilene Bone & Joint Clinic	Medical Treatment	\$126.00	\$7.70			11/13/2018	11/13/2018	12200729
				\$68.30	, ,	\$50.00	11/13/2018	11/13/2018	12200729
11/28/2018	Abilene Bone & Joint Clinic	Medical Treatment	\$213.00	\$46.35			01/28/2019	01/29/2019	12200749
				\$116.65	Primary Adjustm	\$50.00	01/28/2019	01/29/2019	12200749
Claim # AGA-0	152902 Totals :		\$1,773.00	\$1,573.00		\$200.00			
	2017 Sub Total : Checkir	ng Account CISCO Totals :	\$381,581.19	\$325,612.78		\$55,968.41			
	2017 Sub Total : Coverage Inte	rcollegiate Sports Totals :	\$381,581.19	\$325,612.78		\$55,968.41			
	2017 Sub Total : Policy CC	DL L006000011803 Totals :	\$381,581.19	\$325,612.78		\$55,968.41			

3/7/2019 11:54:44 AM A-G Administrators , Inc. Page 22 of 23

Claims History Report

Report Criteria: Cisco College, Policy Begin Year: 2017, Policy End Year: 2017

Service Date	Payee Name	Coverage	Amount Claimed	Reduction Amount	Reduction Reason	Amount Paid	Date Received	Check Date	Check Number
		2017 Sub Totals :	\$381,581.19	\$325,612.78		\$55,968.41			
	Cisco (College Sub Totals :	\$381,581.19	\$325,612.78		\$55,968.41			

					т	Γ	1		
1			I		I	I	1		
			ı		I	<u> </u>	ı		
						<u> </u>			
			ı		I	<u> </u>	ı		
							1		
			<u>I</u>		<u>l</u>		<u> </u>		

		Ι		Ι	Ι	<u> </u>		
					<u> </u>	<u> </u>		
					<u> </u>	<u> </u>		
								<u> </u>